

# Maritime market views and forecast

**DIGITAL SHIP HAMBURG** 

Mathieu CROS

Principal Advisor

December 2023

Euroconsult Group is the leading global consulting group specializing in the space sector and satellite enabled verticals.

### Euroc@nsult Group

Privately owned

Fully independent

An extended network of partners and experts



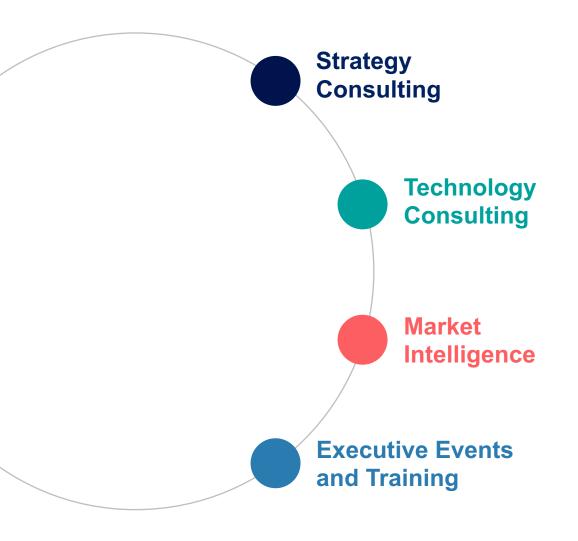






2

Euroc®nsult DIGITAL SHIP HAMBURG © Euroconsult 2023



We accompany for both public and private entities organizations from the entire value chain and all world regions in their strategic decision-making process.



Governmental & international organizations



Service providers and end users



Satellite operators



**Financial** institutions & insurance



Launch service providers



Satellite & equipment manufacturers

### Agenda

1	Global satcom market background
2	Maritime perspectives
3	NGSO update
4	Takeaway

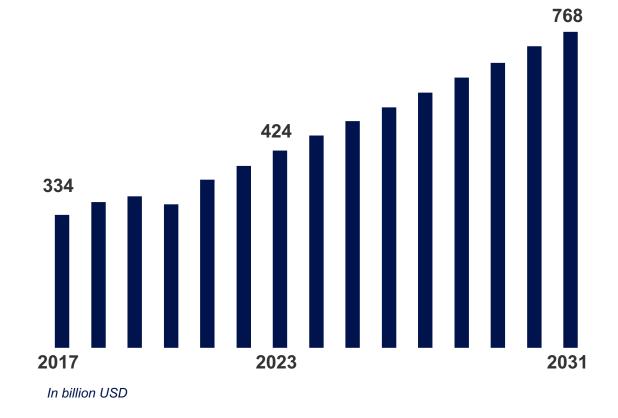
### **Agenda**

1 Global satcom market background
2 Maritime perspectives
3 NGSO update
4 Takeaway

### **Space Market Value by Segment**

In billion USD



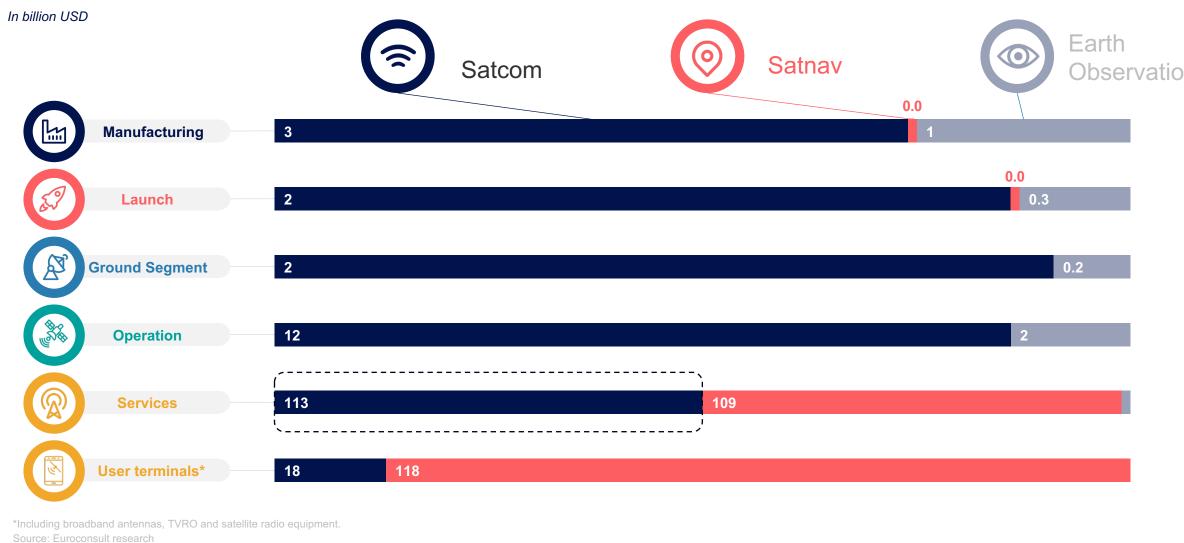


\*Including end-user terminals

Source: Space Economy report from Euroconsult

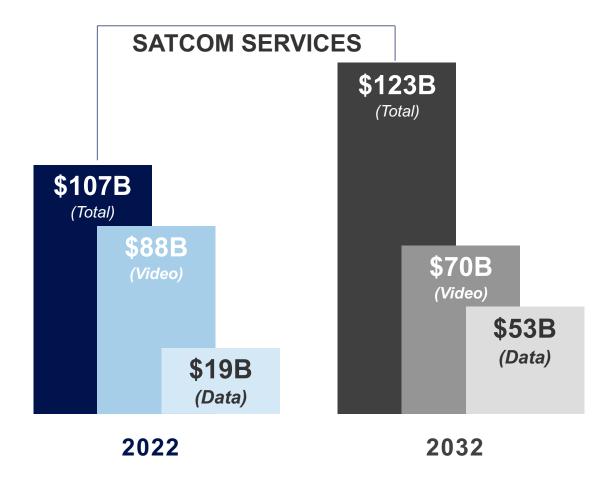
Euroc@nsult DIGITAL SHIP HAMBURG

### The three key applications



Euroc@nsult DIGITAL SHIP HAMBURG

### The satcom market - USD



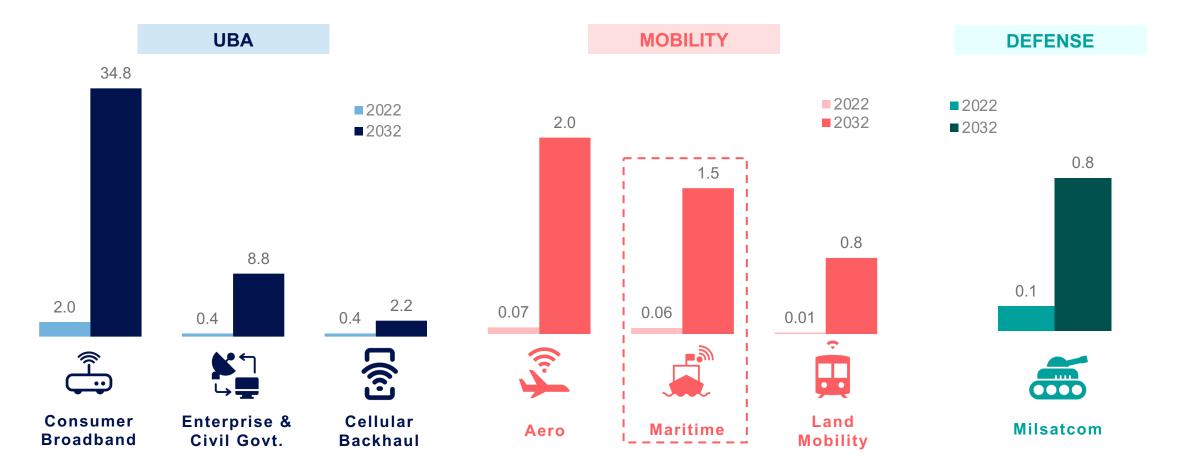






Source: Satellite connectivity and Video report from Euroconsult

### 3 main markets driving data demand up (Tbps)



Source: Satellite connectivity and Video report from Euroconsult

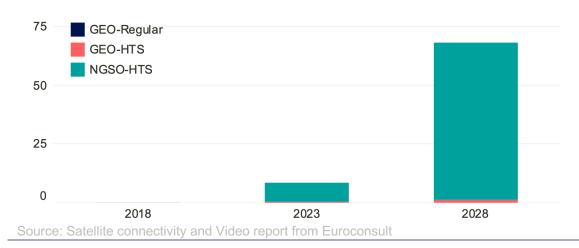
Ç

### **Market changes**

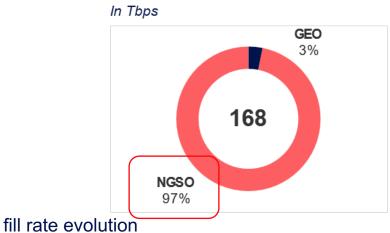
#### Total capacity supply launched\*



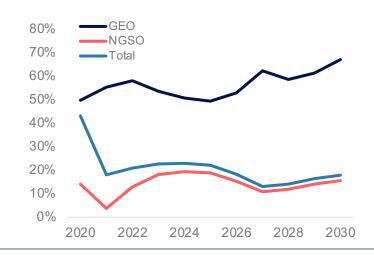
#### Rise of NGSO and HTS capacity for Maritime connectivity (Tbps)



#### Share of NGSO in total supply to be added between 2023 and 2028

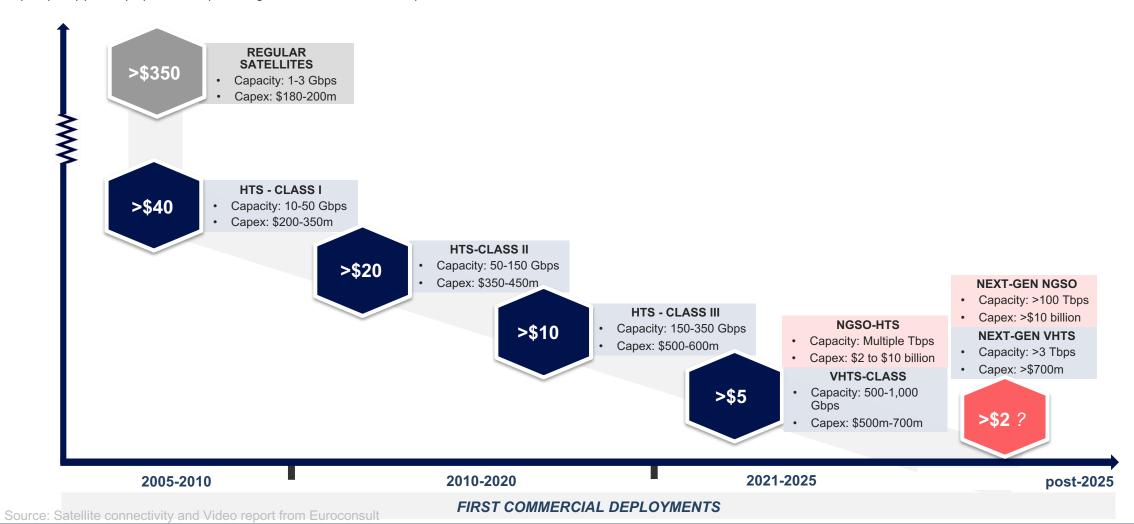


HTS fill rate evolution



### Space segment driving prices down

Capex (US\$) per Mbps per Month (including satellite and launch costs)



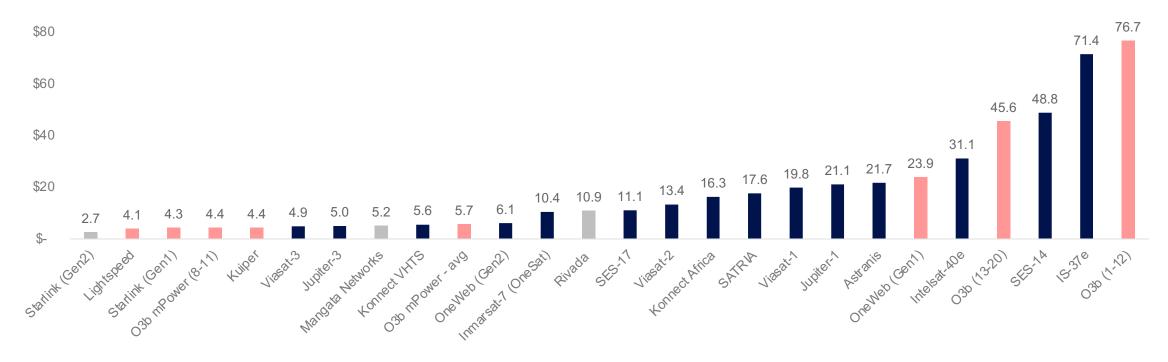
Euroconsult DIGITAL SHIP HAMBURG

### Capex (US\$) per Mbps per Month

NGSO-HTS

GEO-HTS

"Next-Generation" estimates (unconfirmed)



Source: Satellite connectivity and Video report from Euroconsult

### **Agenda**

1 Global satcom market background

2 Maritime perspectives

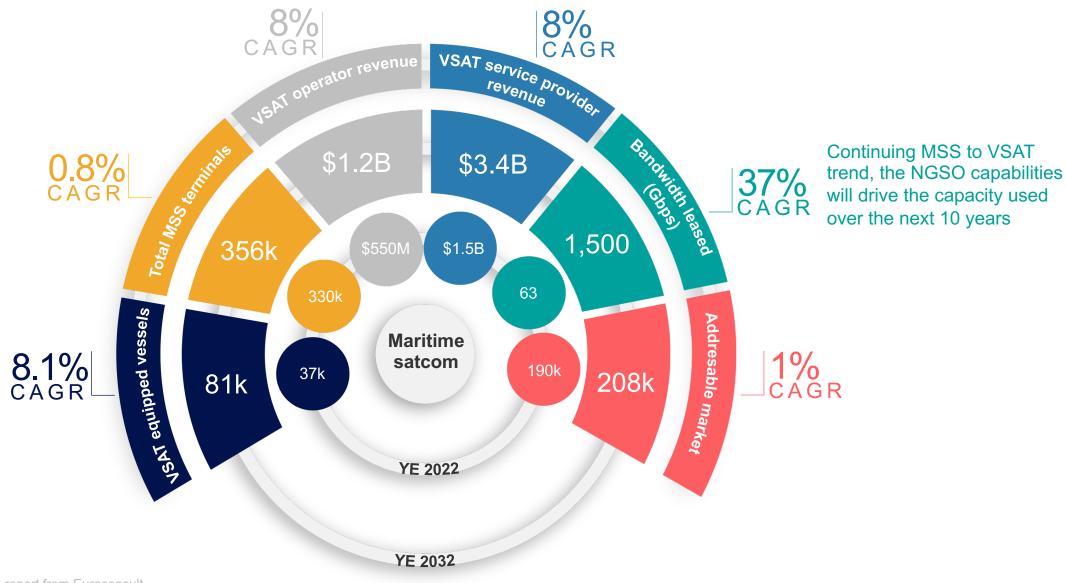
3 NGSO update

4 Takeaway

### **Maritime Satcom services market value**

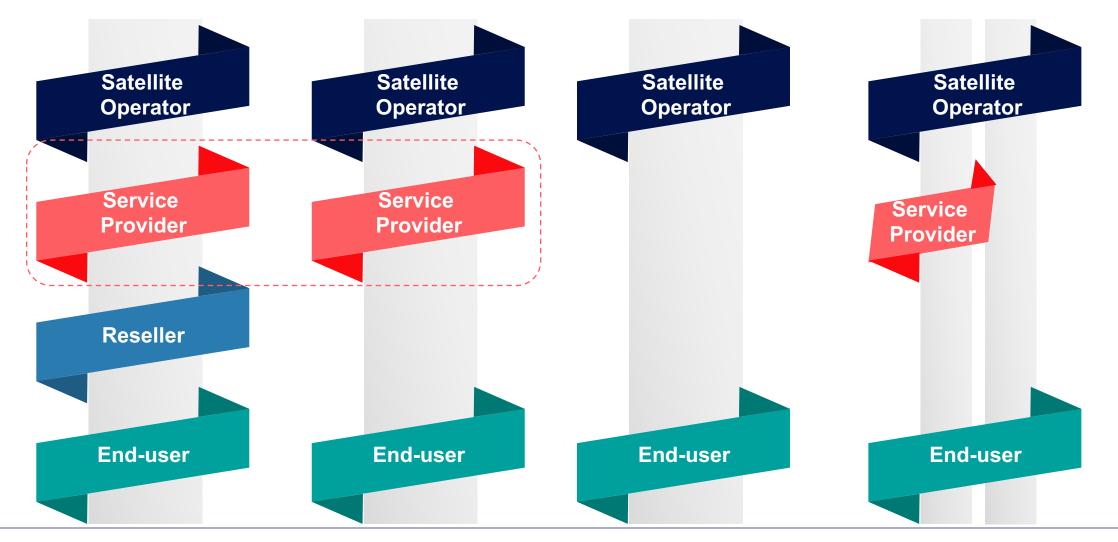
2032 In billion USD 123 2022 53 107 19 **Satcom market Data services Mobility market** 

Source: Maritime report from Euroconsult



Source: Maritime report from Euroconsult

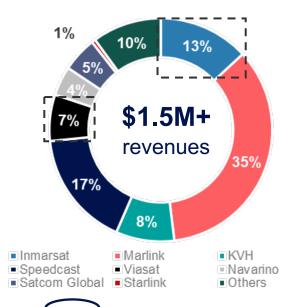
## Following horizontal consolidation, the market is experiencing vertical integration being a challenge for all players



### **Consolidated service market**

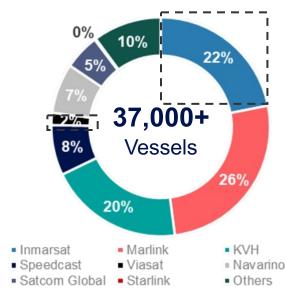
Estimated retail market shares (YE 2022)

**Revenues (VSAT)** 



80% contributed by the top 5

#### **Equipped vessels (VSAT)**



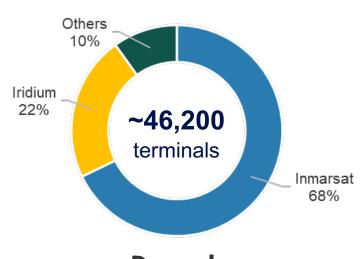








#### Est. broadband terminals - MSS



**Duopoly** 90% contribution













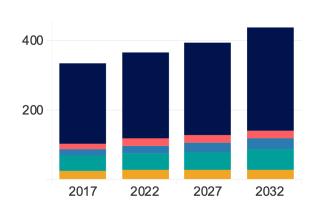


### **Maritime 5 key markets views**



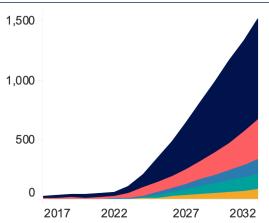
#### Active VSATs and MSS terminals

Thousands



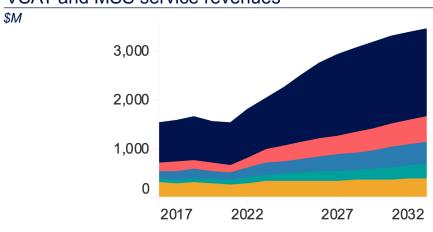
#### VSAT capacity demand

Gbps



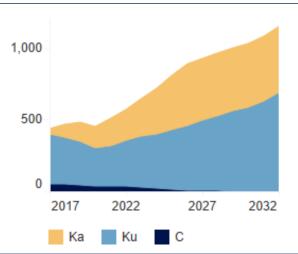
Source: Maritime report from Euroconsult

#### VSAT and MSS service revenues



#### VSAT capacity revenues

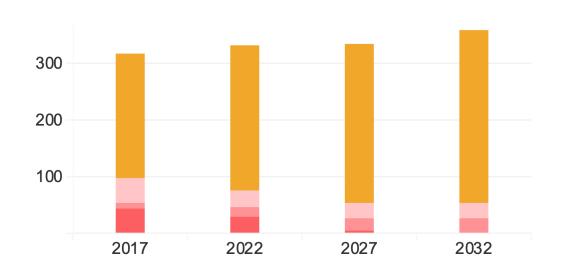
\$M

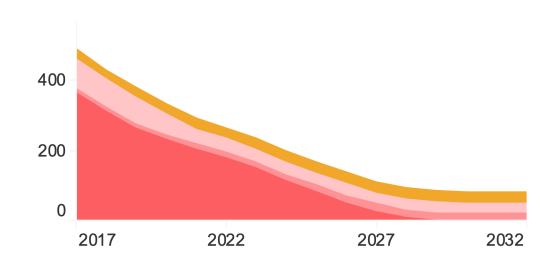


### **Declining trend for MSS solutions**



In thousands of terminals



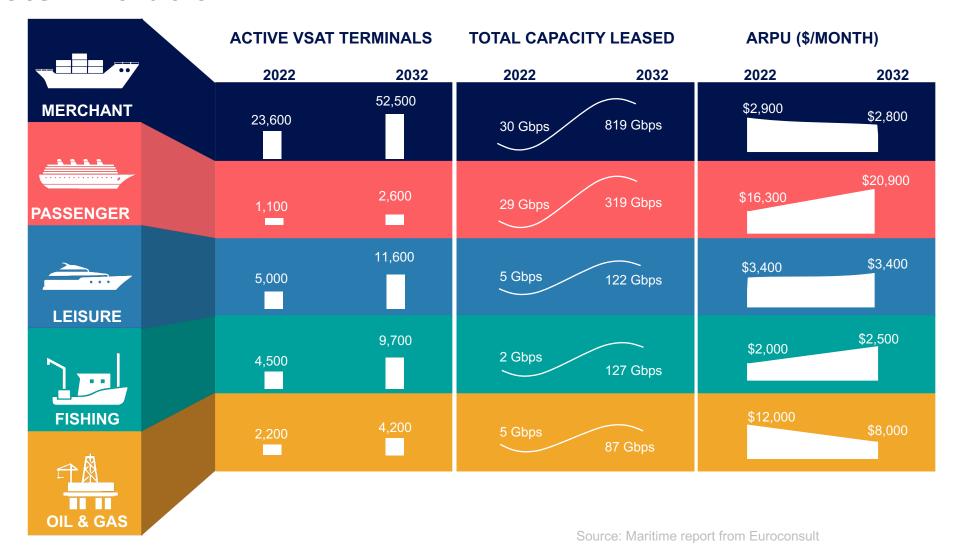


Broadband stand-alone Broadband backup Narrowband M2M & C-type

\$ millions

Source: Maritime report from Euroconsult

### **Markets Evolution**

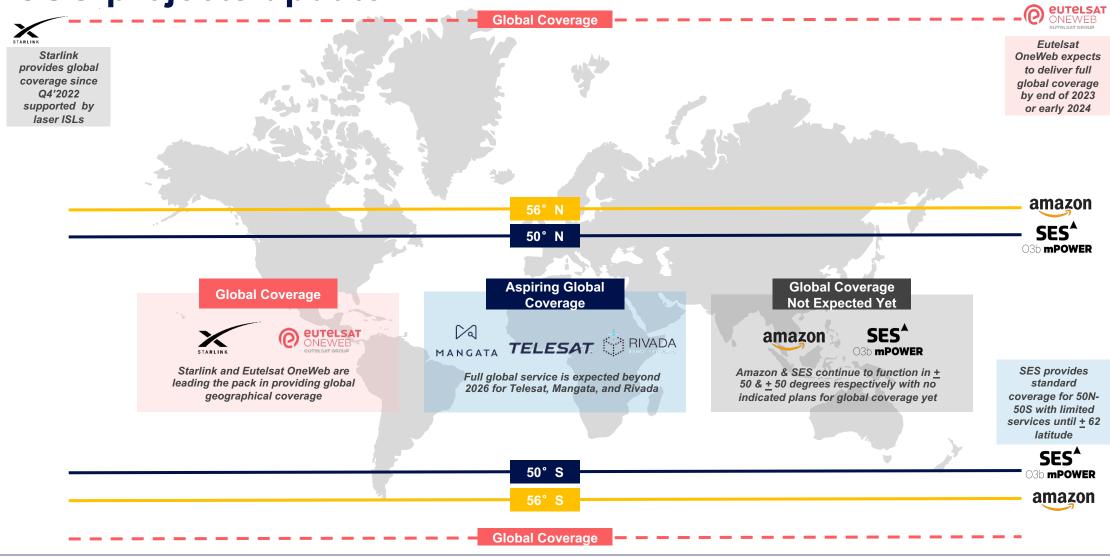


Euroc@nsult DIGITAL SHIP HAMBURG

### **Agenda**

1 Global satcom market background
2 Maritime perspectives
3 NGSO update
4 Takeaway

### NGSO projects update



DIGITAL SHIP HAMBURG

### **Starlink**

#### Target markets and captured footfall as of September 2023

Market		Focus/Priority	Footfall (activated & committed)	
LAND	Consumer (incl. RVs)	$\otimes$	~1.75m subscribers	
	USO / Civil Govt.	$\otimes$	~20k sites	
	Enterprise Networks	$\otimes$	~200k subscribers	
	Mobile Backhaul	$\otimes$	~1.5k sites	
LAND/OCEAN	Military	$\otimes$	~5k sites	
	Aero	$\otimes$	~200 planes	
OCEAN	Passenger Vessels	$\otimes$	250+ vessels	
	Yachts	$\otimes$	500+ vessels	
	Merchant Shipping	$\otimes$	~3.5k vessels	
	Oil & gas	$\otimes$	300+ vessels	

MARKET FOCUS/PRIORITY: Primary Secondary

#### Starlink: Service availability by region (as of Sept. 2023)

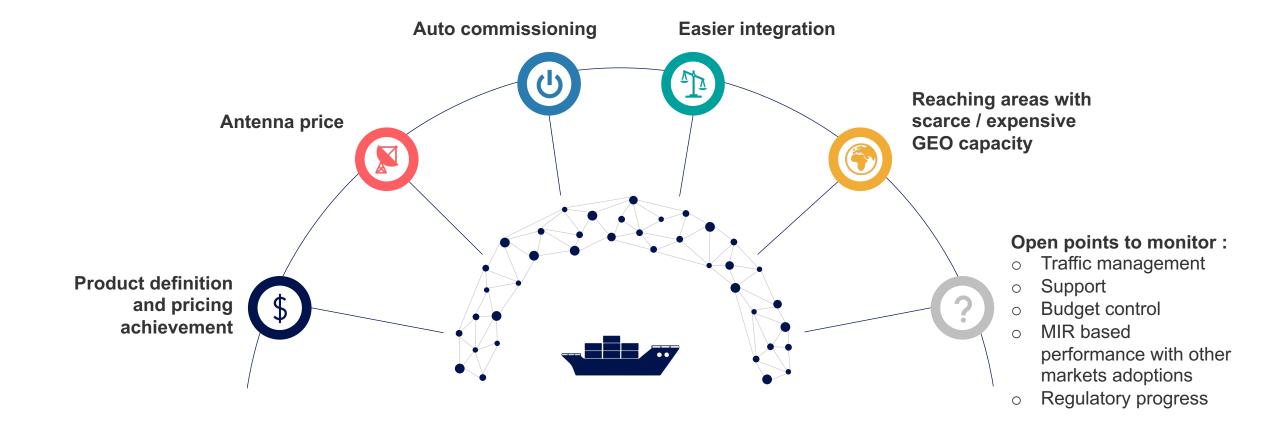
Region	Currently Available	2023	2024	TBD
North America	2	-	1	1
Latin America	19	2	18	1
Europe	38	-	3	3
MENA	1	3	9	7
Sub Saharan Africa	6	17	12	13
Russia & Central Asia	4	2	2	5
Asia Pacific	6	5	24	4

Source: Satellite Connectivity and Video Market Report, Euroconsult, 2023

#### Starlink: Evolution of subscriber base



### **Starlink Growth enablers**



### **Agenda**

1 Global satcom market background
2 Maritime perspectives
3 NGSO update
4 Takeaway



The upcoming oversupply will likely impact end users prices and capabilities as the technology to manufacture satellites is evolving toward lower cost per Mbps.

To date Starlink is the main NGSO disruptor of the maritime market, an exponential growth allowed by product and installation capabilities in a growing data ecosystem

Starlink has redefined end users expectations in the maritime market.

It will accelerate MSS decline despite remaining requirements for safety and contracted Bandwidth.

Some markets are already opting for a multi orbit strategy.

A potential shift toward free welfare communications on boat is possible.

Euroc®nsult DIGITAL SHIP HAMBURG © Euroconsult 2023

### **Questions?**





# Thank you

**PARIS TOULOUSE WASHINGTON DC MONTREAL SINGAPORE** SYDNEY YOKOHAMA

Reports@euroconsult-ec.com







